




Bridge to
TERABITHIA
by Katherine Paterson Teaching Unit

TEACHING RESOURCES

Katherine Paterson



Bridge to TERABITHIA



Thanks for looking at our complete teaching unit for Katherine Paterson's fantastic novel, Bridge to Terabithia ... optimized for 1:1 Google Drive & OneDrive.

All 234 slides/forms of activities, analyzers, slideshows, and essays included in this bundle are designed to enhance your reading experience, save you (the teacher) prep time, and help your students enjoy and appreciate the novel that much more.

INCLUDED:

PreReading Bias Activity & Slideshow (14 slides)

— CCSS.ELA-Literacy.RL.2

Plot Chart Analyzer Diagram Arc (2 slides)

— CCSS.ELA-Literacy.RL.2

Character Analyzer (5 slides)

— CCSS.ELA-Literacy.RL.3

Conflict Graphic Analyzer - 6 Types of Conflict (2 slides)

— CCSS.ELA-Literacy.RL.2

Setting Graphic Analyzer (2 slides)

— CCSS.ELA-Literacy.RL.2

Comprehension Pop Quizzes (38 slides/forms)

— CCSS.ELA-Literacy.RL.10

Vocabulary Word Lists & Quizzes (24 slides/forms)

— CCSS.ELA-Literacy.RL.4

Grammar Bundle (14 slides/forms)

— CCSS.ELA-Literacy.L.1

Nonfiction Research - Hippies & Peaceniks (5 slides/forms)

— CCSS.ELA-Literacy.RI.2,3,6,7

Song Analysis - "Free to Be You and Me" (4 slides/forms)

— CCSS.ELA-Literacy.RL.7

Figurative Language Slideshow (70 slides)

Figurative Language Analyzers (14 slides/forms)

— CCSS.ELA-Literacy.RL.4

— CCSS.ELA-Literacy.RL.7

Journal - Quickwrite Writing Prompts (27 slides)

— CCSS.ELA-Literacy.W.1

3 Essay Topics & Rubrics (11 slides)

— CCSS.ELA-Literacy.W.1 & 3

Movie vs. Novel Comparison (2 slides)

— CCSS.ELA-Literacy.RL.7























Bridge to TERABITHIA

curriculum map

This is a suggested 7-week plan for students to study Katherine Paterson's novel, BRIDGE TO TERABITHIA. As with all teaching resources, this plan is for your reference and to give you ideas, and you should certainly adjust it according to your classroom's needs. This unit can be easily adjusted to meet the rigor of honors, regular, reading, or RSP students.

Monday	Tuesday	Wednesday	Thursday	Friday
Hand out novel analysis packet - Plot, Conflict, Character, Essay	Read ch. 1	Read ch. 2	Song Analysis "Free to Be You And Me"	Non-Fiction Hippies Activity
Organizer, Etc.	Read Novel		And Me	Activity
Pre-Reading Bias Activity	Quickwrite	Quickwrite		
Read ch. 3	Read ch. 4	Figurative Language Activity		Vocabulary Quiz #1
Stop to do quickwrites an	nd discussions whenever yo	ou reach the corresponding	g section of the novel.	_
Quickwrite	Quickwrite	Work on novel analysis organizers.	Quickwrite	Work on novel analysis organizers.
Read ch. 6	Read ch. 7	Read ch. 8	Read ch. 9	Vocabulary Quiz #2
Give Comprehension Pop		nts had at-home reading or	you need to assess their u	•
Quickwrite	Figurative Language Activity	Quickwrite	Quickwrite	Work on novel analysis organizers.
Grammar Prepositions Activity Quickwrite	Read ch. 10 Grammar Conjunctions Interjections Activity	Grammar Commas in a Series Activity Quickwrite	Read ch. 11 Grammar Commas Introductory Activity	Grammar Commas Direct Address Activity Quickwrite
Discuss the Essay/ Speech	Read ch. 12	Read ch. 13	Figurative Language Activity	Vocabulary Quiz #3
Start outlining essay ideas	Quickwrite	Quickwrite	Quickwrite	Work on Essay/Speech
Work on Essay/Speech Post-Reading Bias	Work on Essay/Speech		ovel Compar students compare the mov	
Activity	Quickwrite			
Work on Essay/Speech	Work on Essay/Speech	Speeches If students write essays, the dit before they turn in the	l his time can be used to rev	l ise their 1st drafts or peer



Bridge to TERABITHIA

activities pedagogy

We know...opening that .zip folder to find all these cool resources can be a tad bit overwhelming. That's why we've explained the various activities in this unit and the Common Core standards each one accomplishes.

Activity	CC Standard	Pedagogy	
PreReading Bias Activity & Discussion	Literacy.RL.1 Literacy.SL.1	Students are challenged with nine controversial statements that are created to divide the students into two sides. We like to go question by question and have students physically separate to different sides of the classroom. "If you agree, come to this sideIf you disagree, come to this side. Try not to be a maybe or I don't know." Then we have students on both sides express their opinions, while the teacher offers challenging-yet-respectful questions back to each speaker. As students move through the statements, they'll be activating prior knowledge about the deeper issues in the story, while practicing their polite argument skills and getting emotionally connected to the story's ideas.	
Plot Organizer Literacy.RL.2		While reading the novel, students will analyze the 6 parts of the plot and find scenes/events that fit into each of the parts. The graphic-rich organizer will visually remind of the tension map of the story as they read.	
Conflict Organizer	Literacy.RL.2	While reading the novel, students will analyze the 6 kinds conflict and find scenes/events that illustrate the various kinds of conflict.	
Characters Organizer Literacy.RL.3		Students will follow the various characters through the story and analyze various details/quotes/situations about them. They will consider physical descriptions, inner desires, and important traits about those characters in order to determine uniqueness and importance to the story.	
Setting Organizer	Literacy.RL.2	While reading the novel, students will consider important settings, harvest supporting quotes that discuss those settings, then analyze the importance/significance of those quotes	
Vocabulary Lists & Quizzes	Literacy.RL.4 Literacy.L.4	We've all seen the matching or multiple choice vocabulary assessments with the words in one column and the dictionary definitions in the other. Our assessments require the students to understand the context of the word in a sentence from the novel. Not only does this require them to know the definition, but it forces them to use the word in the right situation.	





Activity	CC Standard	Pedagogy
Figurative Language	Literacy.RL.4	Students will analyze various passages from the story and determine which kind of figurative language is used. Students will have to identify, compare, and analyze the phrases in a number of different exercises.
Figurative Language Instructional PowerPoint	Literacy.RL.1 Literacy.RL.2 Literacy.W.1	We set out to make the most helpful, most compelling, most graphically attractive teaching resource for you to introduce your learners to all the various figurative language. This 70+ slide PowerPoint will help you introduce how every many you need to teach your level of learners. Two Parts to the PowerPoint: > 23 Instructional Slides with definitions and examples > 22 Quiz Review Slides with quote from novel or song for students to analyze > 22 Quiz ReTeach Slides with explanation of why this quote was this figurative language WARNING: This does include an instruction and quiz slide on Double Entendre. By definition, double entendres are "inappropriate" or risque, so please see if this is good for your students before using. You can simply delete those slides from the quiz section.
Quickwrite Writing Prompts	Literacy.RL.1 Literacy.RL.2 Literacy.W.1	These writing prompts require students to write their unedited, off-the-cuff responses to various quotes, situations, and issues that arise from within the story. The questions take the students into memories from their lives (activating prior knowledge), connections with the story's characters and history (encouraging empathetic reading and understanding), and deep areas of thematic meaning (spurring informal argumentation). These discussions might prove to be some of the most meaningful explorations your students experience.
Comprehension Pop Quizzes	Literacy.RL.10	These quizzes are crafted to assess whether or not students read the chapters. If the students read the chapters, they should earn 100%sif they didn't read, they should not be able to guess their way to success. These can also be used as exit cards or quick comprehension assessments to see if the teacher needs to further explain the main events of the chapters.
Grammar Prepositions	Literacy.L.1	Using examples from the novel, students will study prepositions. They will locate prepositions and prepositional phrases in the sentences, and they will practice using the appropriate preposition for the meaning of the sentence.





Activity	CC Standard	Pedagogy
Grammar Conjunctions & Interjections	Literacy.L.1	Using examples from the novel, students will study conjunctions (coordinating, subordinating, and correlative) and interjections. They will learn to locate the various conjunctions and interjections in the sentences.
Grammar Commas in a Series	Literacy.L.2	Using examples from the novel, students will study commas used in a series (list). They will learn to locate the lists in the sentences and use appropriate commas.
/ Grammar Commas w/ Direct Address	Literacy.L.2	Using examples from the novel, students will study commas used with direct address. They will learn to locate direct address in the sentences and use appropriate commas.
Grammar Commas w/ Introductory Elements	Literacy.L.2	Using examples from the novel, students will study commas used with introductory elements at the beginnings of sentences. They will learn to locate the introductory elements in the sentences and use appropriate commas.
Song Lyrics Analysis "Free to Be You and Me"	Literacy.RL.7	When Jesse is in class, his teacher Miss Edmunds sings the song, "Free to Be You and Me." This activity will lead students to analyze the meaning of this song and its lyrics, in the story for Jesse, and in the overall meaning of the novel's theme. Students will listen to the song, read and analyze the lyrics, then answer 6 questions to get them think deeper about the song and how it applies to Jesse's story. YouTube link provided to the song.
Nonfiction Research Hippies & Peaceniks	Literacy.RL.7	Jesse has a major crush on his teacher Miss Edmunds. One interesting part about her is she is pretty good musically and she's a major hippie/peacenik, even though the Vietnam War has already ended. This activity will lead students to read some information about the Vietnam War and hippies. Students will learn about their beliefs and their impact on the culture. Then they'll also analyze Miss Edmunds and themselves and have a great time discussing these things together as a class.
Hippie Songs Listening Time	Literacy.RL.10	Students will have a good time and will probably laugh a bit while listening to all the songs Miss Edmunds plays to the kids in Jesse's class. (See page 13 in novel) YouTube links to the songs and videos are included in a folder.





Activi	ity	CC Standard	Pedagogy
Essay / S	Speech	Literacy.W.1 Literacy.W.9 Literacy.SL.1 Literacy.SL.4 Literacy.SL.6	Students will choose from a few deep topics to either write an essay or turn their essay outline into a speech on the topic. During the speeches, students will need to understand and chart the speakers' thesis statements. And for you no-hassle grading rubrics are included to make your teaching life easier and save you time.
Novel vs Compari		Literacy.RL.7	Students will compare the film to the novel, analyzing the similarities and differences in various aspects of the two works of art.





Bridge to TERABITHIA

activities pedagogy

We know_opening that .zip folder to find all these cool resources can be a tad bit overwhelming. That's why we've explained the various activities in this unit and the Common Core standards each one accomplishes.

	CC Standard	Pedagogy
PreReading Bias Activity & Discussion	Literacy.RL.1 Literacy.SL.1	Students are challenged with nine controversul statements that an created to dhride the students into two sides. We like to go question by question and have students physically separate to different sides of the classroom. If you agree, come to this side. If you disagree, come to this side. If you disagree, come to this side. Then we have students on both sides express their opinions, while the beacher offers challenging-yet-respectful questions back to each speaker. As students move through the statements, they'll be activating prior knowledge about the deeper issues in the story, while practicing their polite argument skills and getting emotionally connected to the story's ideas.
		While reading the novel, students will analyze the



ad ch. 6

Bridge to TERABITHIA

curriculum map

Literacy.RL.2

While reading the novel, students will analyze the 6 parts of the plot and find scenes/overits that fit into each of the parts. The graphic-rich organizer will visually remind of the tension map of the story as they read.

Literacy.RL2

While reading the novel, students will analyze the 6 kinds conflict and find scenes/events that illustrate the various kinds of conflict.

Literacy.RL3

Students will follow the various characters through the story and analyze various details/quotes/situations about t consider physical descriptions, in about those che

uggested 7-week plan for students to study Katherine Paterson's novel, BRIDGE TO TER eaching resources, this plan is for your reference and to give you ideas, and you should ccording to your classroom's needs. This unit can be easily adjusted to meet the rigor o nday Tuesday

novel analysis	rucsuay	wednesday	Thursday	_
of Conflict.	Read ch. 1	Read ch. 2	· · · · · · · · · · · · · · · · · · ·	
Essay Etc. ading Bias	Read Novel		"Free to Be You And Me"	Non-Ficti Hippies Activity
Activity	Quickwrite	Quickwrite	,	16
ead ch. 3	Read ch. 4	Figurative		
puickwrites ar		Language Activity	Read ch. 5	Vocabu
rite	Quickwrite	ou reach the corresponding Work on novel analysis	section of the novel,	Quiz #1
ad ch. 6	Pond at m	organizers.	Quickwrite	Work on novel a

Read ch. 7 organizers. Read ch. 8 Read ch. 9 Vocabula hension Pop Quizzes whenever students had at-

te	Figurative Language Activity	Orginal at-nome reading	understanding.	
15	Read ch. 10	QUICKWrite	Quickwrite	Work on novel and organizers,
be	Grammar Conjunctions Interjections Activity	Commas in a Series Activity Quickwrite	Read ch. 11 Grammar Commas Introductory	Grammar Commas Direct Address Activity
Essay/	Read ch. 12		Activity	Quickwrite
essay	- construction	Read ch. 13	Language Activity	Vocabulary Quiz #3
	Quickwrite	Quickwrite	0.1.1	Marine Halleman mey contr
Speech	Work on Essay/Speech		Quickwrite	Work on Essay/Speech


Katherine Paterson



Bridge to TERABITHIA

Thanks for looking at our complete teaching unit for Katherine Paterson's fantastic novel, Bridge to Terabithia ... optimized for 1:1 Google Drive & OneDriv

All 234 slides/forms of activities, analyzers, slideshows, and essays included in t bundle are designed to enhance your reading experience, save you (the teach prep time, and help your students enjoy and appreciate the novel that much



INCLUDED:

more.


PreReading Blas Activity & Slideshow (14 slides) Plot Chart Analyzer Diagram Arc (2 slides) - CCSS.ELA-Literacy.RL.2

Character Analyzer (5 slides) — CCSS.ELA-Literacy.RL-3 Conflict Graphic Analyzer - 6 Types of Conflict (2 slides)

— CCSS.ELA-Literacy.RL.2

Setting Graphic Analyzer (2 slides) - CCSS.ELA-Literacy.RL.2

Comprehension Pop Quizzes (38 slides/forms) CCSS.ELA-Literacy.RL.10 Vocabulary Word Lists & Quizzes (24 slides/forms)





(1) Class don Abric son years in widosco

they used to be tade theoretics.

^{omeone} believes in you, can do more than if they believe in you.



Bridge to TERABITHIA

Family Jesse has the goal of being the fastest kid How do the brothers and siste CHAPTER ! 4e when school starts. ind Believe family compare to Come-Jess loves Miss Edmunds because she Friend CHAZITE ? ya When Leslie mover in down the street, she utistic ability when he introduces herself rush e to believe in hishould be friends. Jess clearly has a crush on Miss Edmunds. -inhborhood frie Describe a time when you have had a crush All Boys Finish Line on a teacher. You don't have to use any Gary doesn't want to let names, but describe what it was like. Analyze how you think j race. Why do the boys w Was it fun or embarrassing of the race. Explain you race with only boys? W evidence from the story. at the time? How does there? Do you think it's it feel now thinking back race with all boy about it? Or if ! did how · Write "Quickwrites" at the · Draw a line halfway down splitting your page in · You have 5 minutes to w · Pil collect them when w single sheet with it will E TO TERABITHIA Vocabulary Student Lists * 15 th - 8 VOCABULARY

Goal

CHAPTER

